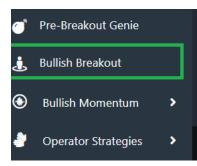
Bullish Breakout Strategy

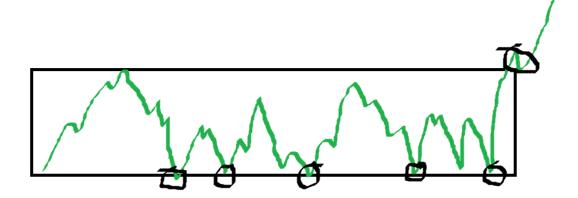
Bullish breakout strategy is a strategy that includes price action with volume & price.

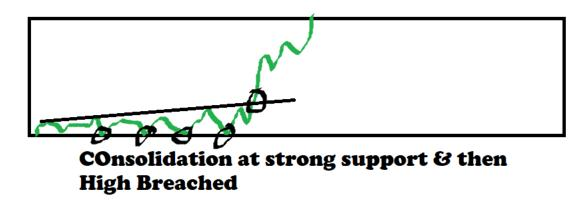
Where you can find ?



How it works?

- ⇒ It counts number of lows & confirms that the support is strong
- ⇒ Now, it finds if the high is breached with proper volume & delivery
- ⇒ Good for Short & Mid term holdings





The form contain following fields;

Momento Bullish Strategy -C (Customize) Strategy type: Possible Price Action Breakouts	
Unlimited Scans Per day allowed Data available till date : 09/07/2021	
lumber of daily candles to analyze *	Bounce from No. of Lows *

- Solution ⇒ Number of daily candles to analyze: Usually I prefer more days like 150 or 200. As, My targets are a bit higher. The more is the consolidation & fresh breakout more is the possibility of upside movement.
- ⇒ Bounce from Number of lows: It indicates number of lows made and then failed the break down and finally moving upside by breaching the previous highs.

Result Area:

The result area displays the result based upon your search criteria.

It includes Targets, Stoploss & Editor Pick. Editor Pick represents our team's remark for that particular stock.

Important:

- Currently it supports Equity Cash Segment (NSE) only
- Should be checked only after 7.00 PM on trading days, as Exchange EOD data synched with stockyfly.com in between 6.00 PM 7.00 PM every day basis.

Disclaimer:

Investment in stock market is subjected to high risk. Any trade involves risk. Always take help of your financial advisor for trade, fund & risk management.